#### **SURVEY RESULTS 2017 – SUMMARY OF RESPONSES**

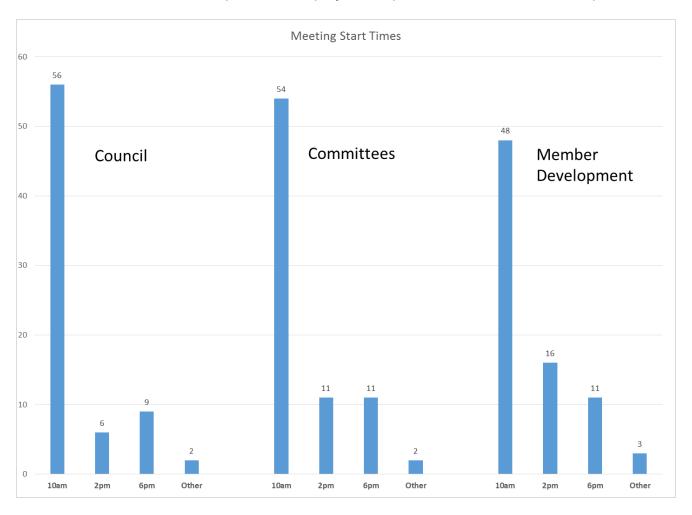
70 of 74 Members responded (some members chose more than one option)

## **Timing of meetings**

Meeting	10.00 am (as at present)		2.00pm		6 pm		Alternative timings	
Council	56	80%	6	8.57%	9	12.85%	2	2.86%
Committees	54	75.71%	11	15.71%	11	15.71%	2	2.86%
Member Developments	48	68.57%	16	15.71%	11	15.71%	3	4.28%
Sessions								

### **Examples of Comments:-**

- 1. If 10% prefer evening meeting then perhaps we could have those 10% of the time.
- 2. Mornings are better as meetings can continue into the afternoon if required.
- 3. To make it fair to those who work, meetings at 9am or 6pm would be a great help.
- 4. Evenings preferably to allow for employment.
- 5. To get the best cross section of members it would be of help to move as many meetings to evening. This will help with employment or members with child care issues.
- 6. Don't finish work until 10am so unable to attend meetings before then.
- 7. For members in full or part time employment 6pm start would be less disruptive.

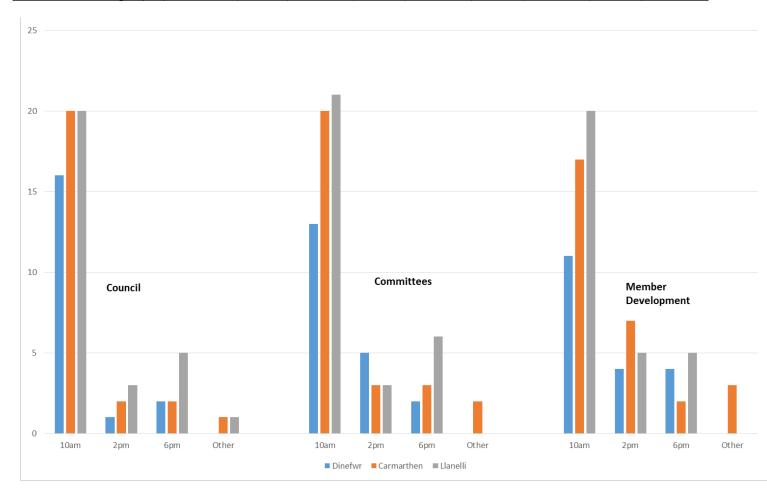


# **Meetings by Area**

Council Meetings	10.00 am		2.00pm		6 pm		Alternative timings	
Dinefwr District Area (18)	16	88.9%	1	6.25%	2	11.11%	0	0%
Carmarthen District Area (24)	20	83.33%	2	8.33%	2	8.33%	1	4.17%
Llanelli Borough (28)	20	71.43%	3	10.71%	5	17.86%	1	3.57%

Committee Meetings	10.00 am		2.00pm		6 pm		Alternative timings	
Dinefwr District Area (18)	13	72.22%	5	27.78%	2	11.11%	0	0%
Carmarthen District Area (24)	20	83.33%	3	12.05%	3	12.50%	2	8.33%
Llanelli Borough (28)	21	75.00%	3	10.71%	8	28.57	0	0%

Development Meetings	10.00 am		2.00pm		6 pm		Alternative timings	
Dinefwr District Area (18)	11	61.11%	4	22.22%	4	22.22%	0	0%
Carmarthen District Area (24)	17	70.83%	7	29.17%	2	8.33%	3	12.50%
Llanelli Borough (28)	20	71.43%	5	17.86%	5	17.86%	0	0%



## **Meeting demographics**

The table below shows the breakdown of meeting timing preference by age group:

Age Group	Co	uncil Meeti	ng	Committee & Sub Committee Meetings			Member Development Session		
(Totals)	Morning	Afternoon	Evening	Morning	Afternoon	Evening	Morning	Afternoon	Evening
20 – 40 (7)	4	3	1	3	3	2	3	1	3
41 – 50 (8)	4	1	3	4	2	3	4	2	3
51 – 60 (22)	18	1	3	17	4	4	15	4	5
61+ (33)	30	1	2	30	2	2	26	9	0

NB: Some members selected more than one option

Of the 11 members indicating a preference for <u>evening</u> committee meetings, these can be broken down as follows:

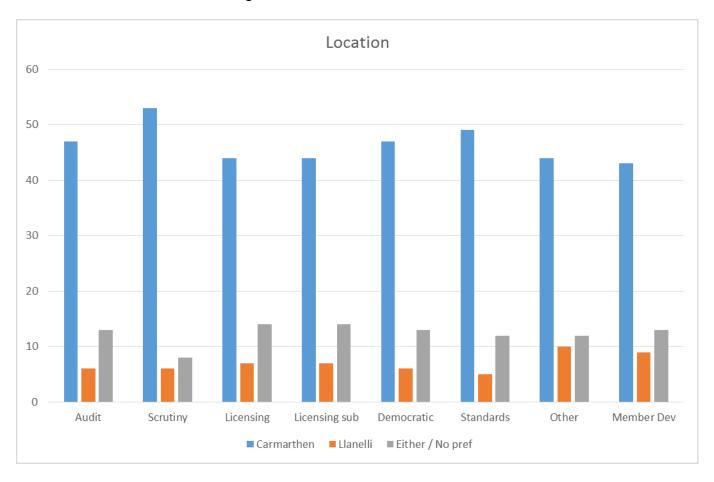
Committee Name	Total No of members (11)	Age group 20 – 40 (2)	Age Group 41 – 50 (3)	Age Group 51 – 60 (4)	Age Group 61+ (2)
Appeals Committee	1			1	
Appointments Committee A	1	1			
Appointments Committee B	2			2	
Audit Committee	4		1	1	2
Democratic Services Committee	1	1			
Education & Children's Scrutiny Committee	1	1			
Environmental & Public Protection Scrutiny Committee	1			1	
Executive Board	2			2	
Executive Board Member Decisions Meeting for Communities and Rural Affairs	1			1	
Executive Board Member Decisions Meeting for Housing	1			1	
Joint Scrutiny – Education & Children and Social Care and Health Scrutiny	2	1	1		
Joint Scrutiny Committee	3		1	2	
Licensing Committee	1		1		
Licensing Sub Committee A	1		1		
Members Appointments	1		1		
Planning Committee	2	1		1	
Policy & Resource Scrutiny Committee	5		2	1	2
Social Care & Health Scrutiny Committee	1		1		
Standards Committee	1			1	

### Location

Meeting	Carmarthen		Lla	nelli	Either location / No preference		
Audit Committee	47	67.14%	6	8.57%	13	18.57%	
Scrutiny Committee	53	75.71%	6	8.57%	8	11.42%	
Licensing Committee	44	62.86%	7	10.00%	14	20.00%	
Licensing Sub Committee	44	62.86%	7	10.00%	14	20.00%	
Democratic Services	47	67.14%	6	8.57%	13	18.57%	
Standards Committee	49	70.00%	5	7.14%	12	17.14%	
Other Committees	44	62.86%	10	14.28%	12	17.14%	
Member Development Events	43	61.43%	9	12.85%	13	18.57%	

## **Examples of Comments:-**

- 1. Should be central location and based on location of staff & facilities to save costs.
- 2. Carmarthen is central to the county.
- 3. AM in Carmarthen / PM in Llanelli
- 4. Carmarthen has always been the centre of administration and also has in place translation and webcasting facilities.



## **Intervals**

Meeting	S	ame	Alternative
Council - (Monthly)	67	95.71%	Every 3 weeks
Audit - (Quarterly)	64	91.42%	
Planning - (every 4 weeks)	66	94.28%	
Licensing - (every 6 weeks)	63	90.00%	
Scrutiny - (every 6-8 weeks)	66	94.28%	
Democratic Services - (Quarterly)	62	88.57%	Every 4-6 months
<b>Member Appointments - (Quarterly)</b>	63	90.00%	
Standards - (Quarterly)	64	91.42%	As required
Other Meetings - (scheduled	66	94.28%	As Required
weekly/monthly & held depending on			
business)			

## **Examples of Comments:-**

1. Planning meetings every 4 weeks at present but they meet twice a month maybe 3.

